

Department of Ophthalmology Quarterly Newsletter

Spring 2022

Chair Message

It is a pleasure for me to provide this overview for the Spring Newsletter. We remain focused on collaboration and mentorship in our core missions of academic medicine: patient care, education, research, and service. We continue to develop strong relationships with alumni, clinical colleagues, and research partners at other institutions in Chicago, across the United States, and internationally. The Richard A. Perritt Charitable Foundation continues to provide the critical support for all our programs and we look forward to hosting the Tyrpin family on June 10 for our annual in person update on the legacy of Richard A. Perritt, MD the ophthalmologist, surgeon, innovator, and pioneer.

Loyola was well represented at the AAO Midyear forum this year in Washington DC, April 6-9 with <u>James McDonnell, MD</u> leading the Loyola group with 2 PGY3 residents Sarah Griffin and Vish Reddy. It was a great opportunity to reconnect with other active members of the AAO including former alumni Derrick Montgomery 2006 and Matt Welch 2011. Growth of our <u>Patient Care Services</u> remain dependent on the currently active recruitment of Glaucoma, Neuro-ophthalmology, and Comprehensive faculty. Our clinical and surgical volumes remained strong. Jhansi Raju, MD, Section Chief at Hines, has also recruited several faculty including comprehensive and Retina.

Our <u>Educational Programs</u> remain strong, with a sustained focus on: medical students <u>(UME)</u>, residents <u>(GME)</u> and practicing ophthalmologists and optometrists (<u>CME</u>). Anuradha Khanna, MD, continues to advance her interactive <u>3D technology</u> educational system "Ocusim®" program and recently presented the program to the faculty and residents at Stanford. Several <u>CME</u> programs are planned for this summer including Faculty-Alumni Day June 11 highlighting 5 of our alumni (Cathy Cronin, MD, Ray Areaux, MD, Derrick Montgomery, MD as speakers and (Neil Vaidya, MD and Matthew Kim, MD as panelists), the Chicago Subspecialty Lecture on Uveitis July 20, and our annual SJS Symposium August 11. Please click on the Save the Date flyer here: W:\OphthaShare\CME and Other Events\SJS Events by year\2022\SJS 2022 Support Group Flyer.docx

Our growing innovative Research Programs, led by Vice Chair Evan Stubbs, PhD, was well represented at the ARVO annual meeting in Denver, CO this year. Areas of specific interest will be highlighted at our inaugural Vision Research Day on Wednesday June 15 with presentations by our 11 active research faculty. Please register for this Hybrid Meeting covering ocular surface disease and glaucoma/neurodegeneration

We celebrated our partnership of international service with <u>Humanity First</u> at their annual meeting in Houston for their 25-year Anniversary. One of the highlights of the meeting was the critical and greatly needed service provided by <u>Nasir Hospital</u> in Guatemala. Members of the Faculty and residents are also planning to attend the <u>Global Ophthalmology Summit</u> sponsored by the AAO to be held in Park City, Utah August 12-13

Thank you for your continued interest in the department. I welcome your feedback and appreciate your continued support. Have an enjoyable summer of 2022.

Charles Bouchard, MD, MA

American Academy of Ophthalmology Mid-Year Forum April 6-9, 2022, Washington, DC

PGY3 residents Vish Reddy, MD and Sarah Griffin, MD attended the American Academy of Ophthalmology Mid-Year Forum (April 6-9). This is one of the Academy's most significant yearly meetings, bringing the ophthalmology community together to implement the highest quality of care for patients through politics, policy, and practice management. The Mid-Year Forum 2022 took place April 6-9 in Washington, D.C., and is an ideal opportunity to directly advocate for our profession, learn about health care policy changes that will impact how we practice, and develop strategies to implement new programs in our patient-care approach.










Mid-Year forum trip to DC where Illinois had record attendance, leadership, and the largest residency advocacy ambassadors' group. Meeting with many legislators in person and over zoom.


Topics discussed included Medicare cuts, prior authorizations, care in the VA and the VA Federal Supremacy Act, as well as funding for the NEI and NIH.

Research

The ARVO Annual Meeting is the premiere gathering for eye and vision scientists at all career stages, students, and those in affiliated fields to share the latest research findings and collaborate on innovative solutions.

















Vision Research Day

Registration link: https://luc.zoom.us/webinar/register/WN_expB1dNvTricRPGnowjRvQ

A HYBRID Event on Wednesday, June 15, 2022 – poster viewing 3:00-4:00pm

Faculty presentations-4:00-7:00pm

Please see the attached flyer:

W:\OphthaShare\CME and Other Events\Vision Research Day\Flyer\Vision Research Day Flyer.docx

This year's honoree for the *Perritt Medical Student Summer Research Award* is Ms. Chelsea Yim for her STAR application entitled "The impact of COVID-19 on Macular Degeneration, Retinal Vein Occlusion, and Diabetic Retinopathy".

ALUMNI NEWS

Faculty Alumni Day Saturday June 11th



Alumni Guest Speaker Cornea
James J. Reidy, MD
(SSOM 1983)
Professor of Ophthalmology &
Visual Science
University of Chicago



SSOM 1999

Retina Associates of Cleveland

Alumni Guest Speaker -

Retina

Joseph Coney, MD



Alumni Guest Speaker –
Cornea

Derrick Montgomery, MD
Chief of Ophthalmology
Malcolm Grow Medical Center
Joint Base Andrews

James J. Reidy, MD

Widely respected ophthalmologist, James J. Reidy, MD, FACS, is currently Professor of Ophthalmology at University of Chicago, and is a leading expert in the diagnosis and treatment of cornea and external eye disease. Dr Reidy received his MD degree from Loyola Stritch School of Medicine. He cares for patients with for a wide variety of diseases of the cornea and anterior segment including corneal infections, endothelial dysfunction, cataracts and is an expert in the use of corneal cross-linking for the management of keratoconus.

Joseph Coney, MD, FACS

Joseph Coney, MD, FACS received his BS degree in biology from the University of Illinois at Urbana-Champaign and his MD degree from Loyola Stritch School of Medicine. He completed his ophthalmology residency at Case Western Reserve University and a medical retina fellowship in diabetic retinopathy at the Joslin Diabetes Clinic of Harvard Medical School in Boston, Massachusetts. He has been a clinical investigator in over 65 research studies of treatments for diabetic retinopathy, age-related macular degeneration, and other vitreoretinal diseases.

Derrick Montgomery, MD

Derrick Montgomery, MD is a fellowship trained cornea specialist in USAF Academy, CO. Dr. Montgomery received his medical degree from University of Michigan Medical School and residency training at Loyola University Medical Center. He has been in practice for more than 20 years and currently practices at the US AIR FORCE ACADEMY.

More Alumni News

30th UIC #Glaucoma Symposium. May, 13, 8:30 AM to 1:30 PM, CST.





McDonnell and Derek Montgomery at the AAO



Speaker Michael Henry. MD Fishkind Baskewell, Maltzman, Hunter & Associates Clinical Assistant Professor, University of Arizona Fellow '21



Matt Welch, MD SSOM, Alumni, Year of Graduation



Humanity First with Majid Khan and Ahsan Khan.



Upcoming CME Programs

<u>Chicago Subspecialty Lecture Series – Talk titles TBD</u>



Lynn M Hassman, MD, PhD Washington University Physicians





Faculty Alumni Day Saturday June 11th

Registration link: https://luc.zoom.us/webinar/register/WN rXbs3g2sTmugOHMdMrIUKQ


Distinguished Speakers



James E. McDonald Speaker Terri L. Young, MD, MBA Professor and Chair, University of Wisconsin Department of Ophthalmology and Visual Sciences



Distinguished Alumni Speaker Cathleen Cronin, MD Clinical Assistant Professor of Ophthalmology Loyola University Medical Center



Distinguished Alumni Speaker Cathleen Cronin, MD Clinical Assistant Professor of Ophthalmology Loyola University Medical Center

Annual SJS Symposium – Thursday, August 11, 2022

Registration link to come mid-July




Haji Saeed, MD, MPH Clinical Associate Professor Departments of Ophthalmology, Loyola University Medical Center and University of Illinois



Taylor Starnes, MD, PhD Assistant Professor of Ophthalmology Loyola University Medical Center



Arthur Sanford, MD Associate Professor, Burn & Trauma Loyola University Medical Center



Eden Lake, MD Associate Professor Dermatology Loyola University Medical Center



Elizabeth Simmons, PsyD Assist Professor Dept of Psychiatry and Behavioral Neurosciences Loyola University Medical Center



Krisnan Warrior, MD Pulmonologist Loyola University Medical Center



Esther Fuchs, MD Department of Gynecology University of Washington Seattle

Faculty, Resident and Staff News

EyeCare America

CCO March 5, 2022 8:00 -10:00 AM




Pediatric Ophthalmology

James McDonnell, MD

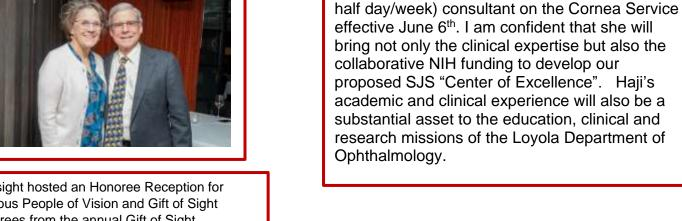
Director, Adult Strabismus Service ical Director, Pediatric Ophthalmology & Specialty Services-Ophthalmology Loyola University Medical Center



Hajirah Saeed, MD will be a new Part-Time (1



Eversight hosted an Honoree Reception for previous People of Vision and Gift of Sight Honorees from the annual Gift of Sight Masquerade.





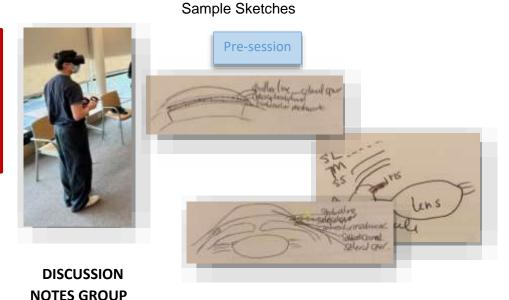


OcuSim® Session: Stanford Ophthalmology Residents

April 14th, 2022

Attendees: Loyola Ophthalmology: A. Khanna, S. Khanna (PGY4) AAO: Dale Fajardo (Vice President Education), Daniel Mummert (Director, Online Education) Stanford: Ophthalmology residents, Glaucoma & Neuro-ophthalmology fellows, Faculty (Heather Moss, R. Chang, C. Lin)





Following the OcuSim session, a group discussion was carried out in a round table format. Notes from the residents' comments are listed below:

 The ability to explore anatomical details was appreciated. Learners like to be able to walk into the eye. They all excitedly expressed the desire to have a "Magic School Bus" type effect to travel through the aqueous pathway.



- 2. "Will your team be making this available to other residency programs?" asked by one resident and most others nodded in agreement.
- 3. Visualization of the pathophysiology of dysfunctions such as steroid induced glaucoma, iris bombe, and aqueous misdirection glaucoma were deemed valuable and provided increased clarity as opposed to reading in a book.
- 4. Suggestions for User Interface: Would like more flexibility to go back and forth within the guided experience, louder audio, option to search text, have the controller button directions pop up within the virtual room instead of on the back wall. One user got a headache with prolonged use of VR
- 5. Residents want to be able to:
 - a. Practice performing laser procedures in VR/visualize the changes on a cellular level
 - Manipulate extraocular muscles to observe their actions
 - c. Explore high morbidity topics within neuroophthalmology
 - d. Overlay OCT onto the cellular layers in the Retina Module
- 6. The ability to explore anatomical details was appreciated.
- 7. "Will your team be making this available to other residency programs?"

Global Health News

Humanity First USA

Dr. Charles Bouchard, Chair of the Department of Ophthalmology <u>@LoyolaHealth</u> has been collaborating with <u>@HFUSA</u> since 2012 under the @HFGiftofSight program spoke on <u>@Healthcare_HF</u> at the request of <u>@Khan_A_Majid</u> on the expansion of the self-sustainable solutions!







Follow us on Instagram <u>@LoyolaHealth</u>

